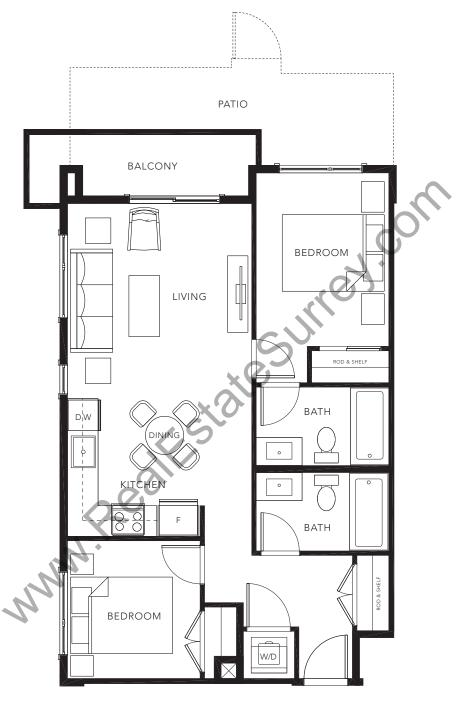
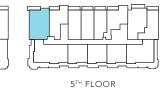
Plan A

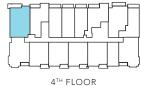
2 Bed, 2 Bath

Inside 708 ft² | Outside 56-153 ft² Suite 110, 210, 310, 410, 508









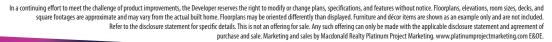












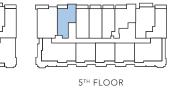
Plan B

1 Bed, 1 Bath

Inside 542 ft² | Outside 44-113 ft² Suite 111, 211, 311, 411, 509













132ND STREET





 \triangleleft N






In a continuing effort to meet the challenge of product improvements, the Developer reserves the right to modify or change plans, specifications, and features without notice. Floorplans, elevations, room sizes, decks, and square footages are approximate and may vary from the actual built home. Floorplans may be oriented differently than displayed. Furniture and décor items are shown as an example only and are not included. Refer to the disclosure statement for specific details. This is not an offering for sale. Any such offering can only be made with the applicable disclosure statement and agreement of purchase and sale. Marketing and sales by Macdonald Realty Platinum Project Marketing. www.platinumprojectmarketing.com E&OE.

2ND FLOOR

Plan C

1 Bed + Den, 1 Bath Inside 740 ft² | Outside 195 ft²

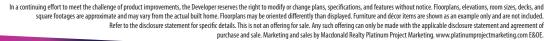












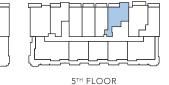
Plan D

1 Bed, 1 Bath

Inside 551 ft² | Outside 46-125 ft² Suite 115, 215, 315, 415, 513















3RD FLOOR 132ND STREET \triangleleft N





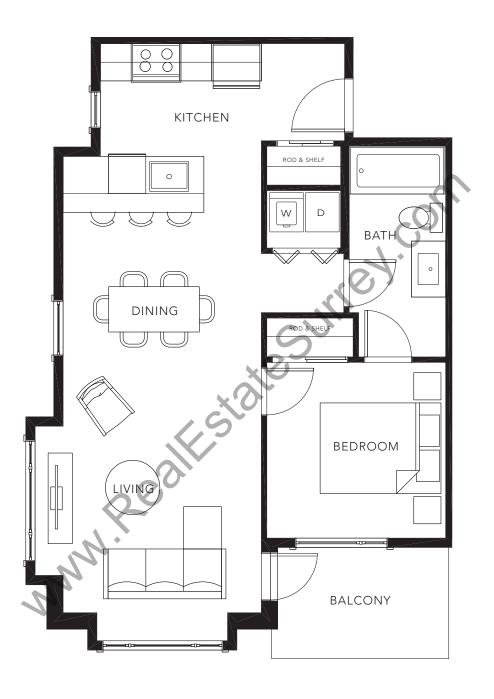
Plan E

1 Bed, 1 Bath

Inside 615 ft² | Outside 34-63 ft²

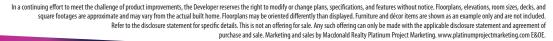
Suite 309, 409









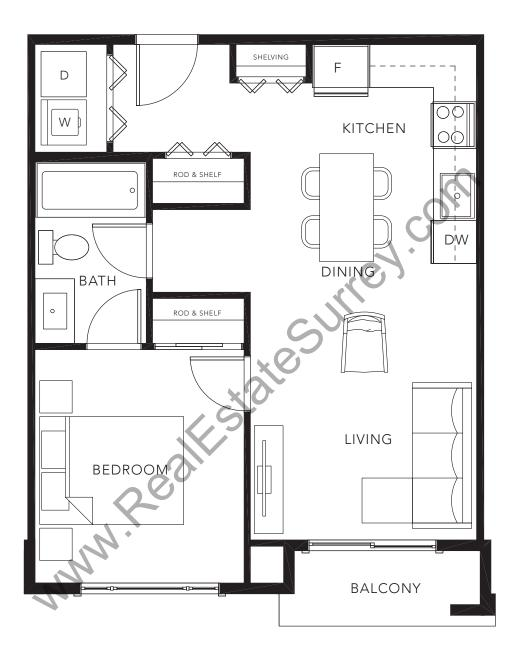


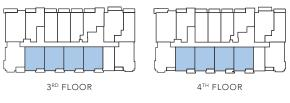
Plan F

1 Bed, 1 Bath

Inside 532 ft² | Outside 39-42 ft² Suite 305, 306, 307, 308, 405, 406, 407, 408

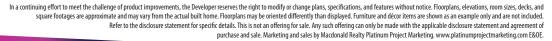










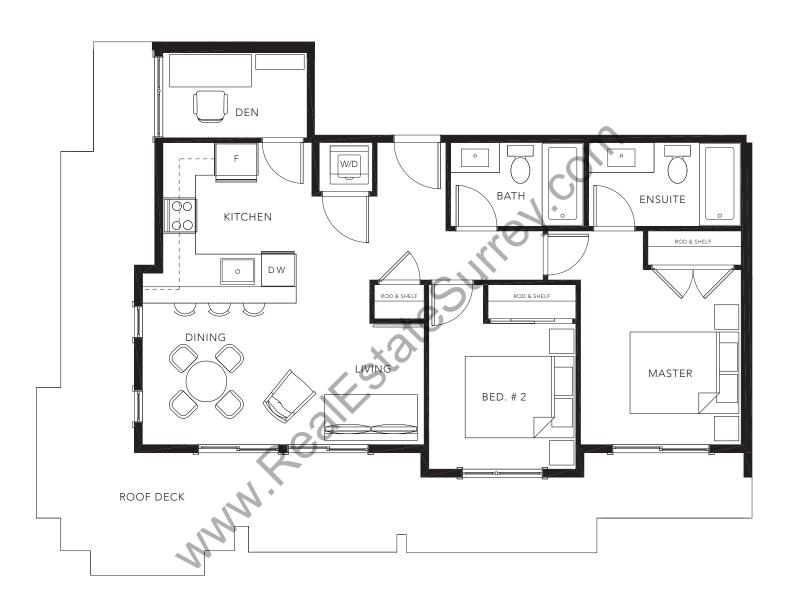


Plan G

2 Bed + Den, 2 Bath Inside 787 ft² | Outside 400 ft²

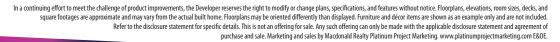
Suite 507











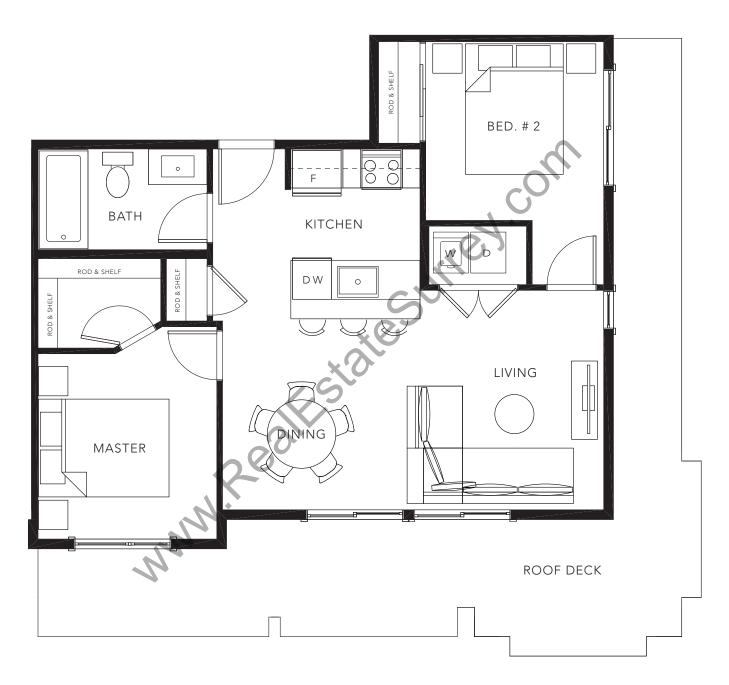
Plan H

2 Bed, 1 Bath

Inside 663 ft² | Outside 323 ft²

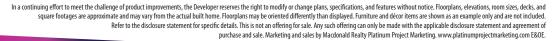
Suite 503











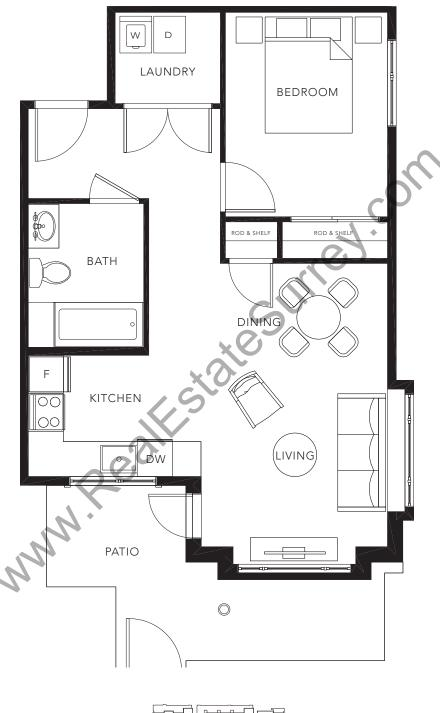
Plan HP

1 Bed, 1 Bath

Inside 622 ft² | Outside 117 ft²

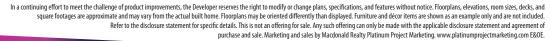
Suite 103









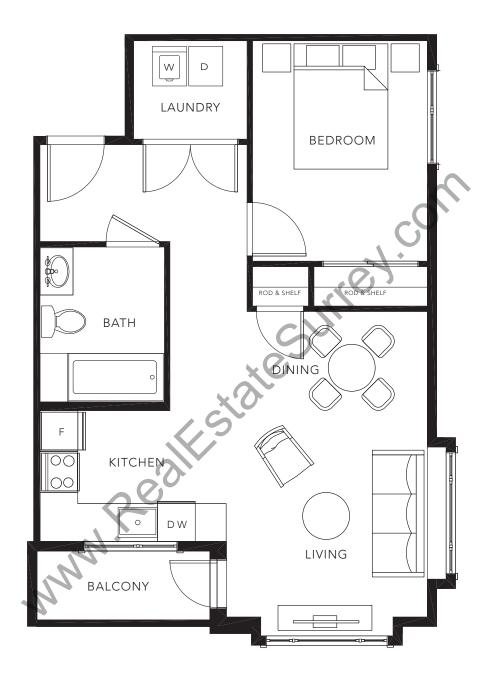


Plan HP1

1 Bed, 1 Bath

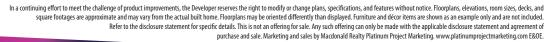
Inside 620 ft² | Outside 34 ft² Suite 203, 303, 403









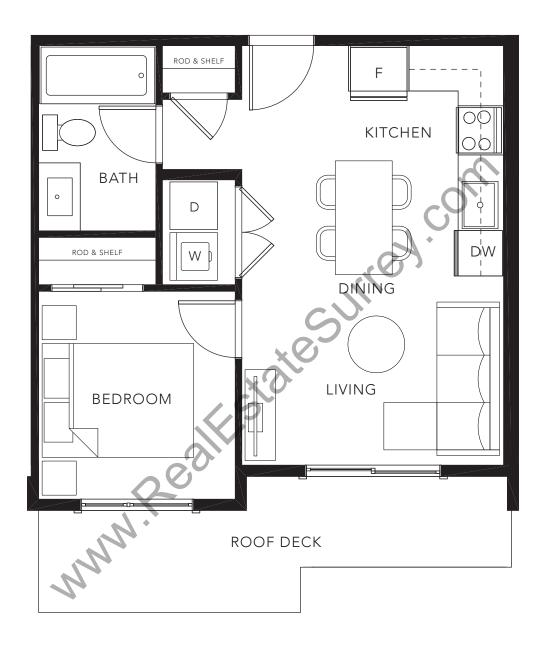


Plan J

1 Bed, 1 Bath

Inside 426 ft² | Outside 106 ft² Suite 504, 505, 506







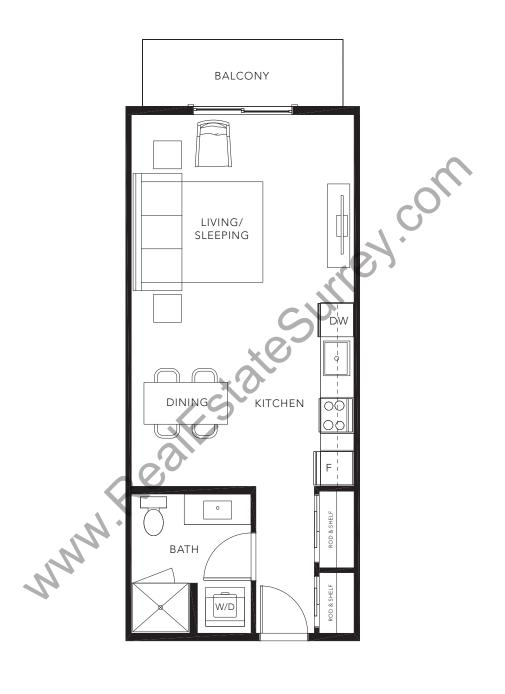


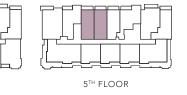


Studio, 1 Bath

Inside 448 ft² | Outside 45-50 ft² Suite 212, 213, 312, 313, 412, 413, 510, 511









 \triangleleft N

132ND STREET







 4^{TH} FLOOR

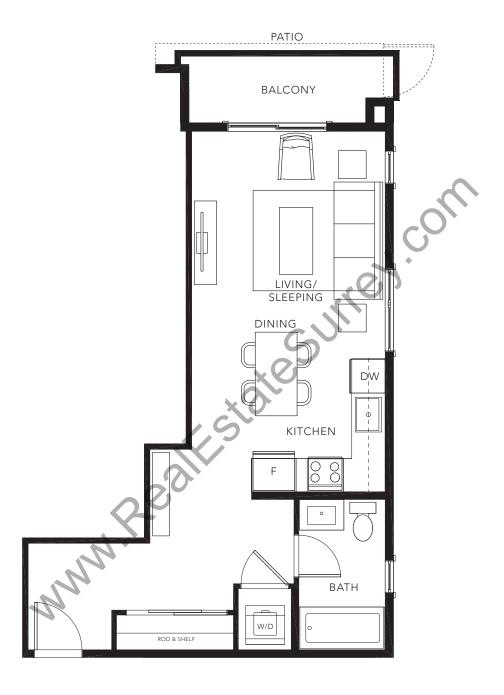




Studio, 1 Bath

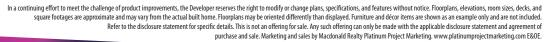
Inside 480 ft² | Outside 47-58 ft² Suite 102, 202, 302, 402, 502







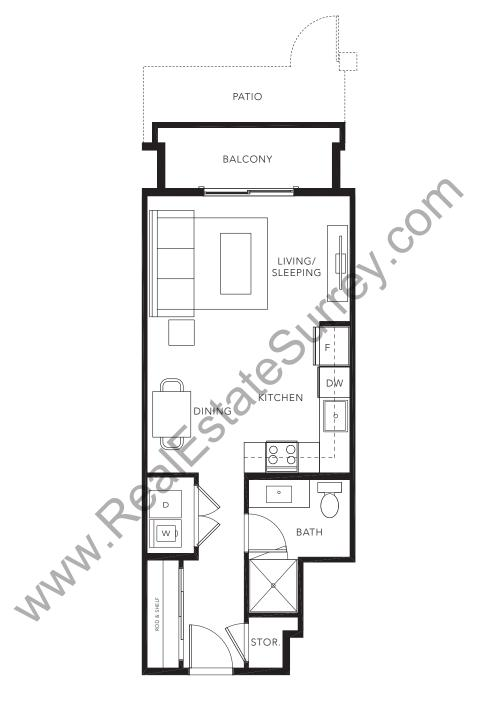




Studio, 1 Bath

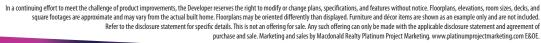
Inside 421 ft² | Outside 45-103 ft² Suite 114, 214, 314, 414, 512









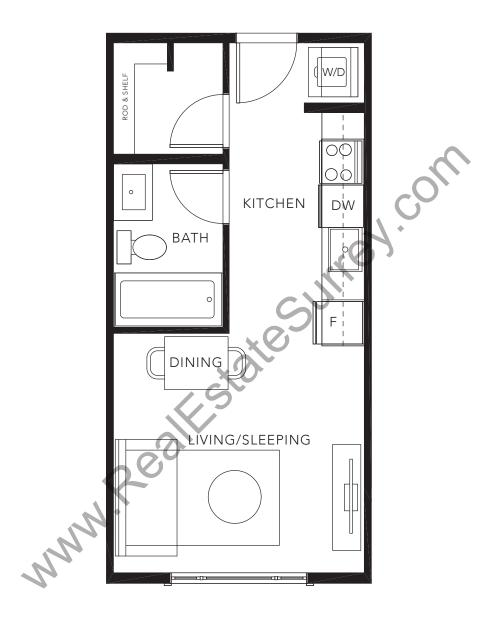


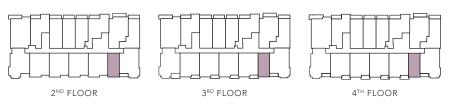
Studio, 1 Bath

Inside 326 ft²

Suite 204, 304, 404











Plan ZZ

1 Bed + Den, 1 Bath

Inside 624 ft² | Outside 57 ft² Suite 201, 301, 401, 501



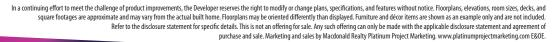




 \triangleleft N

132ND STREET





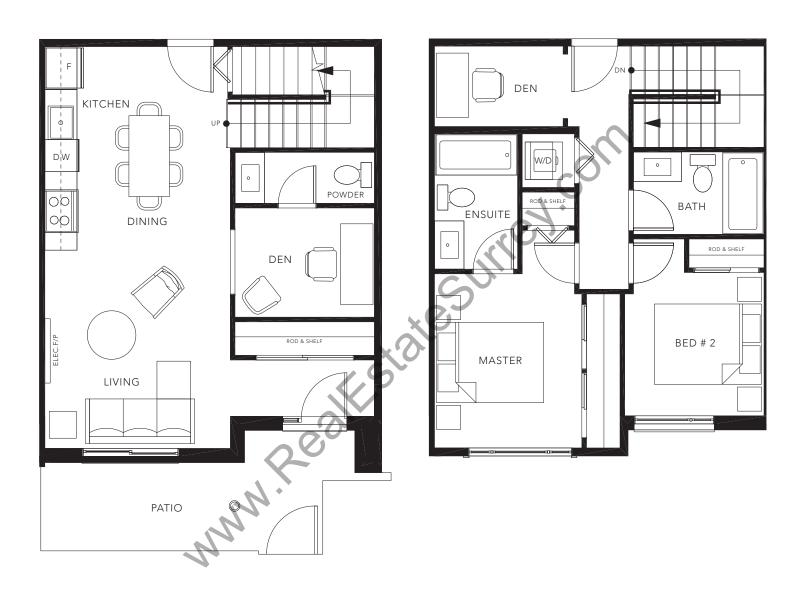
Plan TH

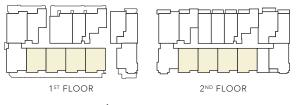
2 Bed + 2 Den, 2.5 Bath

Inside 1, 064 ft 2 | Outside 113-129 ft 2

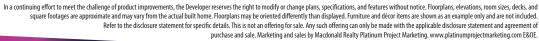
Townhome 105, 106, 107, 108











Plan TH-E

2 Bed + 2 Den, 2.5 Bath

Inside 1, 243 ft² | Outside 115 ft²

Townhome 109











